



UTAH FOOD BANK



Ginette Bott President & CEO



Kent Liston Chief Financial Officer



Scott Woodhead Chief Operations Officer

President & CEO Message

After my first complete year as President & CEO, I can safely say I am immensely proud of the work we do, and the way we do it, to feed the 374,000 Utahns facing hunger. With an amazing staff, aided by an army of volunteers, and the support of our community, we distributed 45.7 million pounds of food last year. That's 38 million meals! It was the highest distribution year in our 115-year history, a milestone that's hard to celebrate when the number of food-insecure Utahns had been declining in the past few years. This indicates that while there may be fewer Utahns facing hunger, they are needing more help, and for longer periods of time, than before.

The growth and success of our Mobile School Pantry program in recent years has been remarkable. At the same time, it uncovered an unexpected need—the lack of resources at some of our local schools is so great that food needs to be available to students and their families every day. To that end, we expanded our in-school pantry program, which is now offered in 23 local schools and universities. Adding in-school pantries has enabled us to expand our Mobile School Pantry program, adding new locations in Utah and Washington Counties, which raised our total to 69 sites.

2019 also brought with it a federal government shutdown. This crisis was unlike any we had seen in recent history. It shone a light on the many Americans struggling to keep afloat, with millions just one financial setback away from disaster. During this uncertain time, we increased distribution to food pantries in areas most impacted by the shutdown, ensuring their shelves were stocked for the additional demand. We also took our Mobile Pantry truck to the Salt Lake City airport to offer emergency food assistance to the furloughed TSA workers.

We couldn't have accomplished any of this without the generosity of our community, which is still our leading source of funding, accounting for 41% of our financial donations last year. In addition, our support network of food donors enables us to use donated funds to transport food to our 182 partner agencies across the state free-of-charge. Concurrently, volunteers did the work of 52 full-time employees! If we had to pay staff members to accomplish these tasks, we wouldn't be able to say with pride that only 4% of every dollar raised goes towards administrative costs. So when we say the three things we need are food, time, and money, we mean it, and we can't thank our supporters enough for their commitment to helping us in our mission of *Fighting Hunger Statewide*.

Linette Bott

Year-End Snapshot



Kids Cafe Program

449,602 Meals Served 88 Sites



1 in 7 Utah Children Face Hunger



Mobile Pantries

296,351 Clients Served 25 Sites



Mobile School Pantries

293,611 Clients Served 69 Sites 38 Million Meals Distributed

^^^^^^^

374,000 Utahns Are Food Insecure

107,297 Volunteer Hours Served

(Equivalent to 52 Full-Time Employees)



Food Box Program

46,212 Boxes Delivered to Seniors & People with Disabilities



Fighting Hunger Statewide

182 Partner Agencies 29 Counties

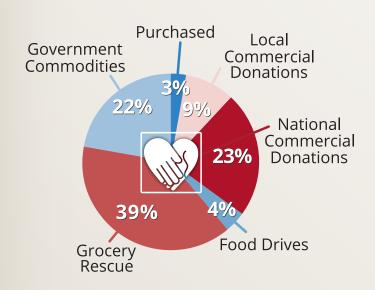
We got more out of every dollar donated.

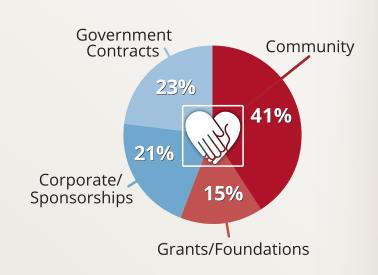




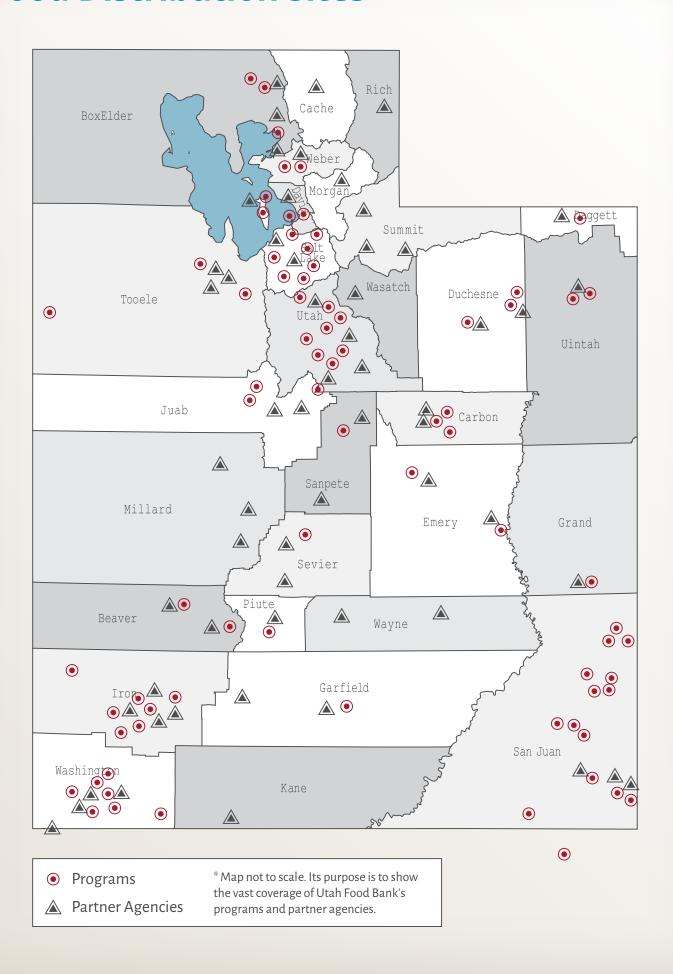
Where do we get our food?

Where do we get our money?





Food Distribution Sites



Events

H.A.M. It Up Against Hunger Race: 9/29/18

- 63 participants
- Presenting Sponsor: SkyWest Airlines
- Silver Sponsors: Harmons and Zions Bank



Utah Human Race: 11/22/18

- 4,635 participants
- Presenting Sponsor: Cameron Construction
- Gold Sponsors: Alliance Data, Discover and University of Utah Health
- Bronze Sponsors: Dell EMC, Carvers Steaks and Seafood, C.R. England, AARP Utah
- Friend Sponsor: Arby's



Night at the Warehouse Gala: 4/27/19

- 400 attendees
- Presenting Sponsor: Chevron
- Gold Sponsors: Delta Air Lines, Grandeur Peak Funds, NU Packaging, Sysco Intermountain, Walmart and Wells Fargo
- Silver Sponsors: C.R. England, Dominion Energy, Harmons and O.C. Tanner Company
- Bronze Sponsors: Dancing Moose Montessori School, EY, Riverton Chevrolet, RKD Alpha Dog and The Bergeson Family



Driving Out Hunger: 6/17/19

- 112 golfers
- Title Sponsor: Sysco Intermountain
- Eagle Sponsors: Delta Air Lines, Grandeur Peak Funds and O.C. Tanner Company
- Birdie Sponsor: Arby's











Thank you to all the event volunteers and participants for helping us fight hunger statewide!

Food Drives

Summer Business Food & Fund Drive: 6/1/18 - 8/31/18

- Meal equivalent provided: 2.7 million
- Hosted Food & Fund Drives: 72
- Sponsored by: Les Olson Company



Holiday Food & Fund Drive: 10/15/18 - 1/15/19

- Meal equivalent provided: 3.9 million
- Hosted Food & Fund Drives: 583
- Volunteer hours: 28,728
- Sponsored by: Cherry Creek Media, Delta Air Lines, Harmons, Regence BlueCross BlueShield of Utah, Riverton Chevrolet and Wells Fargo



Scouting For Food: 3/16/19

- Meal equivalent provided: 949,833
- Special thanks to: Great Salt Lake Council, Trapper Trails Council, Utah National Parks Council, Utah National Guard and Smith's Food & Drug Stores



Stamp Out Hunger: 5/11/19

- Meal equivalent provided: 605,812
- Special thanks to: National Association of Letter Carriers, National Rural Letter Carriers' Association and U.S. Postal Service



Financials

Public Support and Revenues										
Public Support and Revenues						Total 2019		Total 2018		
Net Support Services \$20,369 \$. \$. \$. \$. \$. \$. \$. \$. \$. \$			-		30110010113				0101 2010	
Services	Public Support and Revenues									
Total direct contributions Total direct contribution Total di	In-Kind Support									
Food Other supplies and equipment Other supplies and equipment Other supplies and equipment Problems (259,481 or 259,481	Services	\$	20,369	\$	-	\$	20,369	\$	32,691	
Other supplies and equipment 259,481 259,481 121,706 Total in-kind support 71,907,552 - 71,907,552 70,874,069 Direct Contributions 541,031 - 541,031 511,227 Less cost of direct benefit to donors (222,470) - (222,470) (196,707) Net special events revenue 318,561 - 318,561 314,520 Contributions 8,140,100 157,500 8,297,600 7,073,268 Grants 2,107,916 88,400 2,196,316 2,576,457 United Way 141,951 - 141,951 162,551 Net assets released from restrictions 10,866,599 87,829 10,954,428 10,126,836 Revenues 60vernment contracts 2,987,803 - 2,987,803 2,435,490 Interest income and other 277,098 - 277,098 50,290 Total revenues 3,264,901 - 3,264,901 2,485,780 Total public support and revenues 86,039,052 87,829 86,126,881 83,486,685 Program Expenses Statewide food distribution 77,	Advertising		-		-		-		599	
Total in-kind support		7	1,627,702		-	7	1,627,702		70,719,073	
Direct Contributions Special events S41,031 - S41,031 511,227	Other supplies and equipment		259,481		-		259,481		121,706	
Special events 541,031 (222,470) 541,031 (222,470) 511,227 (196,70) Less cost of direct benefit to donors (222,470) - (222,470) 1 (222,470) (196,707) Net special events revenue 318,561 - 318,561 314,520 Contributions 8,140,100 157,500 8,297,600 7,073,268 Grants 2,107,916 88,400 2,196,316 2,576,457 United Way 141,951 - 141,951 162,591 Net assets released from restrictions 158,071 (158,071)	Total in-kind support	71,907,552				71,907,552		70,874,069		
Less cost of direct benefit to donors (222,470) - (222,470) (196,707) Net special events revenue 318,561 - 318,561 314,520 314,520 Contributions 8,140,100 157,500 8,297,600 7,073,268 Grants 2,107,916 88,400 2,196,316 2,576,457 United Way 141,951 - 141,951 162,591 Net assets released from restrictions 158,071 (158,071) - 141,951 162,591 Net assets released from restrictions 10,866,599 87,829 10,954,428 10,126,836 Revenues Covernment contracts 2,987,803 - 2,987,803 2,435,490 Interest income and other 2,770,98 - 277,098 50,290 Total revenues 3,264,901 - 3,264,901 2,485,780 Total public support and revenues 86,039,052 87,829 86,126,881 83,486,685 Program Expenses Statewide food distribution 77,507,965 - 77,507,965 75,739,225 Direct food programs 2,840,476 - 2,840,476 2,673,121	Direct Contributions									
Net special events revenue 318,561 - 318,561 314,520		541,031		_		541,031		511,227		
Contributions 8,140,100 157,500 8,297,600 7,073,268 Grants 2,107,916 88,400 2,196,316 2,576,457 United Way 141,951 - 141,951 162,591 Net assets released from restrictions 158,071 (158,071) - - Total direct contributions 10,866,599 87,829 10,954,428 10,126,836 Revenues Covernment contracts 2,987,803 - 2,987,803 2,435,490 Interest income and other 277,098 - 277,098 50,290 Total revenues 3,264,901 - 3,264,901 2,485,780 Total public support and revenues 86,039,052 87,829 86,126,881 83,486,685 Program Expenses Statewide food distribution 77,507,965 - 77,507,965 75,739,225 Direct food programs 2,840,476 - 2,840,476 - 2,673,121 Total program expenses 80,348,441 - 80,348,441 78,412,346 Support Expenses - </td <td>Less cost of direct benefit to donors</td> <td colspan="2"></td> <td colspan="2"></td> <td colspan="2">(222,470)</td> <td colspan="2">(196,707)</td>	Less cost of direct benefit to donors					(222,470)		(196,707)		
Grants United Way United Way United Way 141,951 United Way 141,951 141,951 158,071 2,196,316 2,576,457 162,591 2,576,457 141,951 162,591 2,141,951 162,591 162,592 162,591 162,592 162,591 <td></td> <td colspan="2"></td> <td colspan="2">-</td> <td colspan="2"></td> <td colspan="2"></td>				-						
United Way 141,951 - 141,951 162,591 Net assets released from restrictions 158,071 (158,071) 10,954,428 10,126,836 Revenues Government contracts 2,987,803 - 2,987,803 2,435,490 Interest income and other 277,098 - 277,098 50,290 Total revenues 3,264,901 - 3,264,901 2,485,780 Total public support and revenues 86,039,052 87,829 86,126,881 83,486,685 Program Expenses Statewide food distribution 77,507,965 - 77,507,965 75,739,225 Direct food programs 2,840,476 - 2,840,476 2,673,121 Total program expenses 80,348,441 - 80,348,441 78,412,346 Support Expenses Development 1,669,521 - 1,669,521 1,796,359 Management and general 1,947,338 - 1,947,338 1,281,947,338 Total support expenses 83,965,300 - 83,965,300 82,							· ·			
Net assets released from restrictions 158,071 (158,071) - <					88,400					
Total direct contributions 10,866,599 87,829 10,954,428 10,126,836 Revenues 3,264,901 2,987,803 2,987,803 2,435,490 Interest income and other 277,098 - 277,098 50,290 Total revenues 3,264,901 - 3,264,901 2,485,780 Total public support and revenues 86,039,052 87,829 86,126,881 83,486,685 Program Expenses Statewide food distribution 77,507,965 - 77,507,965 75,739,225 Direct food programs 2,840,476 - 2,840,476 2,673,121 Total program expenses 80,348,441 - 80,348,441 78,412,346 Support Expenses Development 1,669,521 - 1,669,521 1,796,359 Management and general 1,947,338 - 1,947,338 1,855,455 Total support expenses 3,616,859 - 3,616,859 3,616,859 3,653,300 82,064,160 Change in Net Assets 2,073,752 87,829 2,161,581 1,422	•				- (4.50.074)		141,951		162,591	
Revenues Government contracts 2,987,803 - 2,987,803 2,435,490 Interest income and other 277,098 - 277,098 50,290 Total revenues 3,264,901 - 3,264,901 2,485,780 Total public support and revenues 86,039,052 87,829 86,126,881 83,486,685 Program Expenses - 77,507,965 - 77,507,965 75,739,225 Statewide food distribution Direct food programs 2,840,476 - 2,840,476 2,673,121 Total program expenses 80,348,441 - 80,348,441 78,412,346 Support Expenses Development Independent Indep	Net assets released from restrictions		158,0/1		(158,071)		-		-	
Government contracts Interest income and other 2,987,803 277,098 - 279,098 277,098 2,987,803 50,290 Total revenues 3,264,901 - 3,264,901 2,485,780 Total public support and revenues 86,039,052 87,829 86,126,881 83,486,685 Program Expenses 85,039,052 87,829 86,126,881 83,486,685 Program Expenses 5,75,07,965 - 77,507,965 75,739,225 75,739,225 Statewide food distribution 77,507,965 - 77,507,965 75,739,225 75,739,225 Direct food programs 2,840,476 - 2,840,476 2,673,121 Total program expenses 80,348,441 - 80,348,441 78,412,346 Support Expenses Development 1,669,521 - 1,669,521 1,796,359 Management and general 1,947,338 - 1,947,338 1,855,455 Total support expenses 3,616,859 - 3,616,859 3,651,814 Total expenses 83,965,300 - 83,965,300 82,064,160 Change in Net Assets 2,073,752 87,829 2,161,581 1,422,525 <	Total direct contributions	1	.0,866,599		87,829	1	.0,954,428		10,126,836	
Total revenues 3,264,901 - 3,264,901 2,485,780	Revenues									
Total revenues 3,264,901 - 3,264,901 2,485,780 Total public support and revenues 86,039,052 87,829 86,126,881 83,486,685 Program Expenses Statewide food distribution 77,507,965 - 77,507,965 75,739,225 Direct food programs 2,840,476 - 2,840,476 2,673,121 Total program expenses 80,348,441 - 80,348,441 78,412,346 Support Expenses Development 1,669,521 - 1,669,521 1,796,359 Management and general 1,947,338 - 1,947,338 1,855,455 Total support expenses 3,616,859 - 3,616,859 3,651,814 Total expenses 83,965,300 - 83,965,300 82,064,160 Change in Net Assets 2,073,752 87,829 2,161,581 1,422,525 Net Assets, Beginning of Year 19,476,440 158,071 19,634,511 18,211,986	Government contracts		2,987,803		_		2,987,803		2,435,490	
Total public support and revenues 86,039,052 87,829 86,126,881 83,486,685 Program Expenses	Interest income and other	· .	•		_					
Program Expenses Statewide food distribution 77,507,965 - 77,507,965 75,739,225 Direct food programs 2,840,476 - 2,840,476 2,673,121 Total program expenses 80,348,441 - 80,348,441 78,412,346 Support Expenses Development 1,669,521 - 1,669,521 1,796,359 Management and general 1,947,338 - 1,947,338 1,855,455 Total support expenses 3,616,859 - 3,616,859 3,651,814 Total expenses 83,965,300 - 83,965,300 82,064,160 Change in Net Assets 2,073,752 87,829 2,161,581 1,422,525 Net Assets, Beginning of Year 19,476,440 158,071 19,634,511 18,211,986	Total revenues		3,264,901				3,264,901		2,485,780	
Statewide food distribution Direct food programs 77,507,965 2,840,476 - 77,507,965 2,840,476 75,739,225 2,673,121 Total program expenses 80,348,441 - 80,348,441 78,412,346 Support Expenses Development Management and general Management and general 1,947,338 - 1,669,521 1,796,359 1,947,338 1,855,455 Total support expenses 3,616,859 - 3,616,859 3,651,814 Total expenses 83,965,300 - 83,965,300 82,064,160 Change in Net Assets 2,073,752 87,829 2,161,581 1,422,525 Net Assets, Beginning of Year 19,476,440 158,071 19,634,511 18,211,986	Total public support and revenues	8	6,039,052		87,829	8	6,126,881		83,486,685	
Statewide food distribution Direct food programs 77,507,965 2,840,476 - 77,507,965 2,840,476 75,739,225 2,673,121 Total program expenses 80,348,441 - 80,348,441 78,412,346 Support Expenses Development Management and general Management and general 1,947,338 - 1,669,521 1,796,359 1,947,338 1,855,455 Total support expenses 3,616,859 - 3,616,859 3,651,814 Total expenses 83,965,300 - 83,965,300 82,064,160 Change in Net Assets 2,073,752 87,829 2,161,581 1,422,525 Net Assets, Beginning of Year 19,476,440 158,071 19,634,511 18,211,986	Program Expenses									
Direct food programs 2,840,476 - 2,840,476 2,673,121 Total program expenses 80,348,441 - 80,348,441 78,412,346 Support Expenses		7	7 507 965		_	7	7 507 965		75 739 225	
Total program expenses 80,348,441 - 80,348,441 78,412,346 Support Expenses					_					
Support Expenses Development 1,669,521 - 1,669,521 1,796,359 Management and general 1,947,338 - 1,947,338 1,855,455 Total support expenses 3,616,859 - 3,616,859 3,651,814 Total expenses 83,965,300 - 83,965,300 82,064,160 Change in Net Assets 2,073,752 87,829 2,161,581 1,422,525 Net Assets, Beginning of Year 19,476,440 158,071 19,634,511 18,211,986	· ·									
Development Management and general 1,669,521 - 1,669,521 1,796,359 1,947,338 - 1,947,338 1,855,455 Total support expenses 3,616,859 - 3,616,859 3,651,814 Total expenses 83,965,300 - 83,965,300 82,064,160 Change in Net Assets 2,073,752 87,829 2,161,581 1,422,525 Net Assets, Beginning of Year 19,476,440 158,071 19,634,511 18,211,986	lotal program expenses	8	0,348,441			8	30,348,441		78,412,346	
Management and general 1,947,338 - 1,947,338 1,855,455 Total support expenses 3,616,859 - 3,616,859 3,651,814 Total expenses 83,965,300 - 83,965,300 82,064,160 Change in Net Assets 2,073,752 87,829 2,161,581 1,422,525 Net Assets, Beginning of Year 19,476,440 158,071 19,634,511 18,211,986	Support Expenses									
Management and general 1,947,338 - 1,947,338 1,855,455 Total support expenses 3,616,859 - 3,616,859 3,651,814 Total expenses 83,965,300 - 83,965,300 82,064,160 Change in Net Assets 2,073,752 87,829 2,161,581 1,422,525 Net Assets, Beginning of Year 19,476,440 158,071 19,634,511 18,211,986	Development		1,669,521		-		1,669,521		1,796,359	
Total expenses 83,965,300 - 83,965,300 82,064,160 Change in Net Assets 2,073,752 87,829 2,161,581 1,422,525 Net Assets, Beginning of Year 19,476,440 158,071 19,634,511 18,211,986	Management and general		1,947,338				1,947,338		1,855,455	
Change in Net Assets 2,073,752 87,829 2,161,581 1,422,525 Net Assets, Beginning of Year 19,476,440 158,071 19,634,511 18,211,986	Total support expenses		3,616,859		<u>-</u>		3,616,859		3,651,814	
Net Assets, Beginning of Year 19,476,440 158,071 19,634,511 18,211,986	Total expenses	8	3,965,300		<u> </u>	8	3,965,300		82,064,160	
	Change in Net Assets		2,073,752		87,829		2,161,581		1,422,525	
Net Assets, End of Year \$ 21,550,192 \$ 245,900 \$ 21,796,092 \$ 19,634,511	Net Assets, Beginning of Year	1	9,476,440		158,071	1	9,634,511		18,211,986	
	Net Assets, End of Year	\$ 2	1,550,192	\$	245,900	\$ 2	1,796,092	\$	19,634,511	

Utah Food Bank Donors

FINANCIAL DONORS

\$100,000+

C. Scott & Dorothy E. Watkins Charitable Foundation

C.R. England

Feeding America

George S. and Dolores Doré Eccles

Foundation

Harmons

Latter-day Saint Charities

O.C. Tanner Company

Raymond J. Maenner Estate

Smith's Food & Drug

Sorenson Legacy Foundation

The Florence I. Gillmor Foundation

United Way of Salt Lake

\$50,000 - \$99,999

Adam Ruth

Adobe

Alliance Data

Bank of America Charitable

Foundation

Chevron

Delta Air Lines

Discover

R. Harold Burton Foundation

Sysco Intermountain

The Huntsman Foundation

The Kroger Co. Zero Hunger | Zero

Waste Foundation

Vern and Marva Wolcott Charitable

Foundation

Wells Fargo

Wheeler Machinery Co.

Will Dance For Kids Project

\$25,000 - \$49,999

American Express

Ancestry.com

Arby's Foundation

Beverley Taylor Sorenson

Foundation

Chick-fil-A

Dominion Energy

Edward L. Burton Foundation

Emma Mary Deland Foundation

Grandeur Peak Funds

Granite Education Foundation

Hall of Breakfast

I.J. and Jeanné Wagner Charitable

Foundation

Industrial Supply Company, Inc.

James and Tammy Felt

Jeff and Pat England

Layne and Kim Lovell

Merit Medical Systems, Inc.

Progrexion

Regence BlueCross BlueShield of

Riverton Chevrolet

Robert and Kathryn Kluge

Robert Rummelhart

Roofers Supply

Sarah and Matt Hollingsworth

UBS Bank USA

UnitedHealthcare

University of Utah Health

Utah State Employees' Charitable

Fund

Wheeler Machinery Foundation

Willard L. and Ruth P. Eccles

Foundation

Willard L. Eccles Charitable

Foundation

Your Local Ford Stores

\$10,000 - \$24,999

All Within My Hands

Allen Foundation Trust

Amazon

America First Credit Union

Anonymous Foundation

Anonymous Individuals (4)

Arthur and Haru Toimoto Trust

Austin and Kristi Bankhead

Bamboo HR LLC

Bertin Family Foundation

Brian and Janice Ruggles

Burton Lumber

Cargill Salt

Charles Smith

Christiansen Drywall

Dan and Suzanne Murray

Diamond S Company

Ed and Marsha Thatcher

Enterprise Holdings

Eric and Chandra Bergeson

Frances W. Burton Foundation

Fredrick H. Barth Foundation

Gail L. Young and Terry Young

Gerald and Karen Hawkins

Gerber Construction, Inc.

Gloria A. Larson Trust

Gordon H. Barland

Herbert I. and Elsa B. Michael

Foundation

Jacobsen Construction

Jeffery R. and Katie C. Nelson

Family Foundation

Jeffrey and Samantha McNamee

JoAnne L. Shrontz Family

Foundation

John and Heidi Pestana

Legacy Global Foundation, Inc.

Les Olson Company

Marriner S. Eccles Foundation

Merrick Bank

Parr Brown Gee & Loveless

Paul Q. Callister Foundation, Inc.

Paul R. Littlefield

Renaissance Charitable

Foundation

Rio Vista Management, LLC

Robert and Rebekah Plumb

Rocky Mountain Power

Rodney and Jill Bergman

Ronald and Cynthia Reaume

Ronald and Susan Mika

Samuel Sudderth

Scott and Betsy Thornton

Scott and Tiera Kimball

Share Our Strength

SkyWest Airlines Stephanie Holmes

The CarMax Foundation

The Glenna & Lawrence Shapiro **Family Foundation**

The Te Foundation

Tim Dahle Auto Group

Tracy and Derrick Christman

Ultradent Products Inc.

W. Mack and Iulia S. Watkins

Foundation

WinCo Foods Inc.

Zions Bank

\$5,000 - \$9,999

ADM Sweeteners

Anonymous Foundation

Anonymous Individuals (3)

Arnold Machinery Company

Ashton Family Foundation

Autoliv Inc.

Barbara Jordan

BD Medical

Bradley and Angie Bennion

Brenda Hansen

Bruce and Kathleen Burtenshaw

Cameron Construction

CERC, LLC

CertiFit, Inc.

Check City

Chris and Ellen Rossi

Christi Bradshaw

Christopher and Lisa Millburn

Clifford Hokanson

Coldwell Banker Residential

Brokerage Community

Foundation

Control Equipment Company

Corvette Club of Utah

Cottonwood Title Insurance

Agency Inc. Craig Neeley

Cupertino Electric Inc.

Cyprus Credit Union

Dairy West

Dan and Marilynn Marriott

David Stirling

Dawn and Chris Page

Dee's Incorporated

Dennis & Rebecca Merrill Family

Foundation

Don and Jane Pugh

Don Ipson Dori Parris

Douglas N. Thompson Foundation

Dr. Linda Leckman Fund

Drew Arthur Wendt Memorial

Foundation
Duona Richard

Earl and Irene Nordbrock

Edwards Lifesciences Elizabeth Solomon

Epic Games, Inc.

Erie and Linda Walker

Fidelity Investments

Fraternal Order of Eagles

Frederick A. Moreton, Jr.

G. Duggan and AnnMarie Hannon

Gayle and Richard Denman George and Marti Graff

Gibbons Foundation

Henry W. and Leslie M. Eskuche

Foundation

Howard Stoker

Intermountain Medical Center

James C. Hulse Janet Sloan

Jerry and Lynda Nelson

John and Susan Frischknecht

John Bartholomew John F. Bohnsack Jonathan Craner Karen J. Stam

Kenneth and Kimberly Menlove

KeyBank Foundation
King Family Foundation

Koby Glazier

L3Harris Technologies

Lawrence T. and Janet T. Dee

Foundation
Lexington Law
Lorri Limb
M. Jane Parks
Mark W. Hoffman
Matt Wardle

McCarthey Family Foundation

Michael and Elizabeth Chardack

Michael and Jill Jeppesen

Michael Thomas

Newberry Family Fund

Norma McCullough

Nupetco Associates, LLC

Olson and Sims Charitable Fund

Optum Bank Patricia Horton Rajesh Nambiar

Randy and Claudean Cox
Renae Trask-Schwartz

Richard and Susan Jacobsen

Robert Elliston Robert McClellan

Rocky Mountain Power Foundation Ronald and Dolores Wolford

Ruth E. Bamberger and John E. Bamberger Memorial Foundation

Sarah and Mark Harris

Sarah Beth Coyote Foundation

Scott Parson

Sorenson BioScience, Inc.

Sprouts Healthy Communities

Foundation

Steel Encounters, Inc.

Stewart Title Guaranty Company

TAB Bank

Ted McKay

The Church of Jesus Christ of Latter-day Saints Foundation

The Hershey Company

The Oregon Community

Foundation

The Robert & Nancy Miller Trust

The Thomas A. and Lucille B.

Horne Foundation

Thomas F. Thatcher Foundation

Thrift Enterprises

Toyota Dealer Match Program

Utah Association of Financial Services Foundation

Utah Association of Public School

Foundations

Utah Food Services

Wheeler Family Foundation

William Staples

GOVERNMENT CONTRACTS

Child and Adult Care Food Program (CACFP)
Commodity Supplemental Food Program (CSFP)
Qualified Emergency Food Agencies Fund (QEFAF)

Summer Food Service Program (SFSP)
The Emergency Food Assistance Program (TEFAP)

PLANNED GIVING

Honoring those who have made a meaningful commitment to the future of Utah Food Bank by including a gift in their estate plans. For more information or if you have made a planned gift to Utah Food Bank, please contact Lavine Shapiro at (801) 887-1221 or lavines@utahfoodbank.org

Barbara M. Bannon Estate

Betty Jane Sherer Trust

Cecile Morris

David M. Diamond

Edmund C. & Gloria T. Evans Charitable

Remainder Unitrust

Eleanor Knowles Family Trust

Elizabeth Roth Hayes

Ginette Bott Gloria A. Larson

Jacob Buhler

Jacqueline G. Page Charitable Trust

Jana Ramacher

Jeffrey Gliedman M.D. & Laura Gliedman

Endowment Fund

Kelly and Annette Maxfield

LeeAnne and Chris Linderman

Margaret L. Turley

Raymond Maenner Estate

Roy E. Talbot Living Trust

Sally Boynton Murray

The Betty J. Fingl Trust

Theodore and Lois A. Arnow Trust Walter S. Engel Family Trust



FOOD DONORS

Utah Food Bank thanks the following food donors who generously donated 5,000 pounds or more during Fiscal Year 2019.

101 Transport
5K Logistics Inc.

7-Eleven, Inc. A & Z Produce Co.

A Priori Specialty Foods

ABF Freight Systems

Abunda Functional Foods

Ace Vending LLC

Acosta Foodservice

Aidells Sausage Company
Albertsons (3 stores)*

Albertsons Distribution Center

Alison's Pantry
Al's Food Town*

Amazon Fulfillment Center

American Warehouse Services

Anonymous Donors (355)

Apio Inc.

Aspen Vending

Associated Food Stores

Associated Food Stores Main

Warehouse

Associated Foods Product

Recovery

Bajwa Express Inc.

Bar-S Foods Co.

Batory Foods

BDO Outlet

Bhandal Bros Trucking Inc.

Big Lots*

Bimbo Bakeries USA*

Bishops' Storehouses Blaine Hartley, Inc.

Bridgford Foods

Broken Dollar Livestock LLC

Butler Transportation

C.H. Robinson Worldwide, Inc.

C.R. England

Cache Community Food Pantry

Caldwell Idaho Orchard

California Association of Food

Banks

Campbell Soup Company

Cavrag Express Inc.

Champion Distribution

Chinatown Supermarket

City Market*

Classic Truck Lines

Clean Sweep Enterprises

Colby's Kettle Corn

Conagra Brands, Inc.

Core-Mark International

Corrales Trucking

Costco Wholesale (11 stores)*

Creminelli Fine Meats

Crete Carrier Corporation

CSM Bakery Solutions

Cuban Express LLC

Daily's Premium Meats

Dale T. Smith & Sons Meat

Packing Co.

Dannon Yogurt US

Dan's Fresh Market (3 stores)*

Darigold

Davis Food & Drug (4 stores)*

Dean Foods

Dehaan Enterprises

Denney Transport, LTD

Deseret Dairy

Deseret Meat

Desert Star Transportation

Dick's Fresh Market (2 stores)*

Dole Packaged Foods, LLC

Driscoll Brands

DTS Warehouse

Dunford Bakers

Dynamic Solutions

Essendant, Inc.

Evans Delivery

Even Stevens Sandwiches

Family Dollar

Farmer Brothers

Fast Logistics Cargo

Feed The Children

Feed the Hungry

Feeding America Riverside | San

Bernadino Counties

Feeding Children Everywhere

Feeding Washington

FFE Transportation Inc.

Flashing Fleet

Frank Granato Importing Company

Franz Family Bakeries

Frei's Fruit Market

Fresh Market (13 stores)*

Frito-Lay Inc.

Frody's Salt and Smoke

General Mills Inc.

Ghumman Trucking Inc.

Gibbs Farms

Girl Scouts of Utah

Gn Truck Line

Godfrey Trucking

Gold Stone Leasing

Goldmine Transport

Good Earth Natural Foods*

Great Harvest Bread Co. (2 stores)*

Great Lakes Cheese

Growers Express, LLC

Harmons (19 stores)*

Harmons Distribution Center

Harward Farms

Hearthside Foods

Heartland Express

Heber Valley Artisan Cheese

Henkel Corporation

Holland Enterprises, Inc.

Hometown Market*

Hutchinson Trucking LLC

Indulgent Foods

InnovAsian

Innovative Food Service

Intermountain Health Care

Intermountain Specialty Food

Group

International Rescue Committee

PALLET PARTNERS



Interwest Brokerage

J Giron Trucking LLC

J.R. Simplot Company

Jafflz LLC. Janey Lou's

JM Painting Enterprises

Johnsonville, LLC

JSK Trucking, LLC

Just Born

K&J Trucking

KeHE

Kellogg Co.

Kent's Market*

Kessimakis Produce

KGL Express

Kneaders Bakery & Cafe

(2 stores)*

Knight Transportation

Kodiak Cakes

Kraft National Claim Center

Lamb Weston Holdings Inc.

Land O'Lakes, Inc.

LBT Truck Lines

Lee's Marketplace (4 stores)*

Legend Transportation

Lin's Fresh Market (6 stores)*

Litehouse

Little Lambs Foundation for Kids

Little Opee's

Luma Soda

Maceys (13 stores)*

Main Street Market*

Manuel's Fine Foods

Mars Incorportated (Mars Pet)

Marten Transport, Ltd.

Maverik (Hurricane) May Trucking

McLane Company, Inc.

Meals on Wheels SLC

Midwest Food Bank

Mondelez International

Morris Bartholomew Trucking

Morton Salt, Inc. Mountain View Mushrooms Prime Inc. Mountainland Apples **PROBAR** Muir Copper Canyon Farms Procter & Gamble

Natural Grocers by Vitamin Cottage (8 stores)*

Nestle

Nestle Waters America

Naked Juice Company

New MBT Inc.

Next Financial Group Inc. Niagara Bottling, LLC Nicholas and Company North American Carriers Inc. Oakdell Egg Farms

Ocean Spray Cranberries, Inc.

Odwalla

Ok Logistics Inc.

Old Dominion Freight Line Olé Mexican Foods Inc.

Olive & Cocoa

Pacific Coast Producers Pacific Meridian Group, LLC Peak Distributing Co.

Pepperidge Farm

Pepsi Bottling Group PepsiCo North America Perdue Farms Inc.

Petersen Family Farm Pettingills Fruit & Produce

Pinnacle Foods Inc. Pop Art Snacks

Post Consumer Brands, LLC

Potandon Quigley **Premier Lines** Premium Ice Cream Pride Transport, Inc.

Pure Farm Produce, Inc.

QCD

Quaker, Tropicana, Gatorade Quality Distribution Inc. Quality Produce Co.

Reams Food Stores (3 stores)*

Rescue Mission Restaurant Depot* **Rhodes International Rich Products Corporation**

Richard L. Walsh Ridley's Family Market* Rocky Mountain Eggs **Rocky Mountain Pies** Royalane Trucking

Safeway Product Recovery

Salsa Queen

Salt Lake City Marathon Sam's Club (8 stores)*

Sara Lee

Schmidt's Farms & Greenhouse

Schneider Schreiber Foods Seahawks Inc.

Seneca Foods Corporation

Sevillo Fine Foods **Sharp Transportation**

ShipEx Inc

Smart Foodservice* **Smithfield Foods**

Smithfield Packaged Meats (John

Morrell)

Smith's Food & Drug Stores

(53 stores)*

Smith's Food & Drug Stores **Distribution Centers** Snyder's-Lance Inc.

Soelberg's Market*

Somal Brothers Trucking Inc. (SBT)

Sprouts Farmers Market (5 stores)*

Stewart's Market Place (2 stores)*

Summit Printing Sunshine Nutrition* Super T Transport, Inc. **Sweet Candy Company**

Swift Transportation Company

Swire Coca-Cola, USA Sysco Intermountain

Taffy Town

Tagge's Famous Fruit Target (14 stores)* Terrel's Thriftway*

TGLV Services, Inc.

The Church of Jesus Christ of

Latter-day Saints The Clorox Company

The Green Urban Lunch Box The HoneyBaked Ham Company

The Kraft Heinz Company

The Kroger Co. The Road Home The Store*

The WhiteWave Foods Company

Three Square Titan Cold Storage Tony's Chocolonely Trader Joe's (3 stores)* Transport Designs Inc.

TreeHouse Foods

Tropicana Products Inc

Truck & Roll INC. Tyson Foods, Inc.

Tyson Pet Products Inc.

Unilever

UPS Corporate Overgoods

US Cold Storage US Foods, Inc.

USDA USI Foods

Utah Chips/Snacks Co. Utah Department of Health

Utah Department of

Transportation Point of Entry

Utah Diaper Bank

Utah Express Trucking LLC Ute Plaza Supermarket* Valley Girl Produce

Vega

Velox Transport

Wadsworth Brothers Construction

Wall Brothers Orchard Walmart (51 stores)*

Walmart Distribution Centers

Wangsgards Market* Wanship Transportation West Liberty Foods

Whole Foods Market (3 stores)* Wholesome Harvest Baking WinCo Foods (7 stores)*

Winder Farms* Winegars (2 stores)* Ziegenfelder Co.

Zollinger Commercial Warehouse

A heartfelt thanks also goes to everyone else who either donated food or registered a Food & Fund Drive during Fiscal Year 2019.

^{*}Grocery Rescue partners accounted for over 18 million pounds of donated food in Fiscal Year 2019.

FOOD DISTRIBUTION

PARTNER AGENCIES

Agape Community Center, Payson

Asamblea Apostolica en Layton Pantry, Clearfield

Ashley Valley Food Pantry, Vernal

Asian Association of Utah, SLC

Beaver County Care & Share, Beaver

Beaver County Care & Share, Milford

Bluff Community Center Pantry,

Bountiful Community Food Pantry, Bountiful

Box Elder Community Pantry, Brigham City

Cache Community Pantry, Logan

Carbon County Food Bank, Price Casa de Oracion Pantry,

West Valley City

Cathedral Church of St. Mark-Hildegard's Pantry, SLC

Catholic Community Services of Utah, Joyce Hansen Hall Food Bank, Ogden

Cedar City PITU Pantry, Cedar City

Center of Hope Food Pantry, North Salt Lake

Central Utah Food Sharing -Juab, Nephi

Central Utah Food Sharing -Millard, Delta

Central Utah Food Sharing -

Millard, Fillmore

Central Utah Food Sharing - Piute, Junction

Central Utah Food Sharing -Sevier, Richfield

Central Utah Food Sharing -Wayne, Bicknell

Central Utah Food Sharing -Wayne, Hanksville

Christian Center of Park City, Park City

Circles Salt Lake, SLC

Community Action Services & Food Bank - Coalville Food Pantry, Coalville

Community Action Services & Food Bank - Heber Food Pantry, Heber

Community Action Services & Food Bank - Kamas Food Pantry, Kamas

Community Action Services & Food Bank - Provo Food Pantry, Provo

Crossroads Urban Center, SLC

Crossroads-Westside Food Pantry, SI C

Desert Rose Baptist Church/Desert Rose Charities, Beaver Dam, AZ

Duchesne County Food Pantry, Roosevelt

Earth Community Garden Pantry, Centerfield

Ebenezer Church of God In Christ Pantry, SLC

Emery County Food Bank, Castle Dale

First Baptist Church of Kearns Food Pantry, Kearns

First Baptist Church of Nephi Food Pantry, Nephi

First Baptist Church of Ogden Pantry, Ogden

First Baptist Church of Roy Food Pantry, Roy

First Baptist Church of Tooele Food Pantry, Tooele

Flaming Gorge Food Pantry, Manila

Garfield County Care & Share, Escalante

Garfield County Care & Share, Panguitch

Glendale-Mountain View Community Learning Center & Campus Pantry, SLC

Grace Episcopal Church Pantry, St. George

Grand County Food Bank, Moab

Granger Community Christian Church Pantry, West Valley City Green River Community Center Food Pantry, Green River

Griffin Memorial Church of God In Christ Pantry, Ogden

Heber Valley Center Stage Pantry, Heber

Hope Center - Pantry of Hope, Clearfield

Hope Resurrected Church Community Food Pantry, Ogden

Hope Unlimited Community Church Pantry, Kearns

House of Prayer Pantry, SLC

Hurricane Valley Pantry, Hurricane

Iglesia De Dios De La Profecia Pantry, St. George

Iglesia de Jesucristo Pantry, Taylorsville

Iglesia Emanuel Pantry, Provo

Iron County Care & Share Food Bank, Cedar City

Jesus is Alive Ministry Pantry, Murray

Jewish Family Service Pantry, SLC

Kane County Care & Share, Kanab Kanosh PITU Pantry, Kanosh

Koosharem PITU Pantry, Koosharem

Layton Hills Baptist Church -Fish 'N Loaves, Layton

Liberty Community Learning Center Pantry, SLC

Mesopotamia Community Pantry, South Salt Lake

Miracle Rock International Ministries Pantry, SLC

Morgan County Food Pantry, Morgan

Mosaic Interfaith Ministries Pantry, SI C

Murray Park Church of Christ Pantry, Murray

New Hope Pantry by Earth Community Garden, SLC New Life Christian Fellowship Pantry, Tooele

Nueva Esperanza Community Service, West Jordan

Ogden Seventh Day Adventist Pantry, Ogden

Ogden-Weber Community Action Partnership, Ogden

Rich County Senior Center Pantry, Randolph

Saint Andrew Catholic Parish Pantry, Riverton

Salt Lake City Mission, SLC

Sanpete Pantry, Mt. Pleasant

Shivwits PITU Pantry, Ivins

SLCPD Community Connection Center Pantry, SLC

Solomon's Porch Pantry, St. George

Somali Community Center Pantry,

Somali Community Self-Management Agency Pantry, SLC

St. James Episcopal Church Pantry, Midvale

St. Paul's Episcopal Church Food Pantry, SLC

St. Steven's Episcopal Church Food Pantry, West Valley City

Switchpoint Community Resource Center Pantry, St. George

Tabitha's Way Local Food Pantry, North County, American Fork

Tabitha's Way Local Food Pantry, South County, Spanish Fork

Taylorsville Food Pantry, Taylorsville

The Adventure Church -Jesus Feeds, Draper

The Concern Center, SLC

The Islamic Society of Greater Salt Lake, West Valley City

The Learning Center for Families Pantry, St. George

The Redeemed Christian Church of God - House of His Glory Pantry, Murray

The Salvation Army Family Services Program, Ogden

The Salvation Army Family Services Program, SLC

The Salvation Army, St. George Service Center, St. George

The University Neighborhood Partners Hartland Partnership Center Pantry, SLC

Tongan United Methodist Church Pantry, West Valley City

Transitions Pantry, Monument Valley

Tremonton Community Food Pantry, Tremonton

Trinity Christian Center Pantry, Price

True Life Center Pantry, Cedar City Utah AIDS Foundation Pantry, SLC

Utah Community Action -Redwood Food & Resource Center,

West Valley City
Utah Community Action - South

County Food & Resource Center, Midvale

Valley Food Bank, Tooele

Volunteers of America - Homeless Outreach Program, SLC

Westside Food Pantry, Duchesne

School/University Pantries

Bryant Middle School Pantry, SLC

Dixie High School Pantry, St. George

Dixie Middle School Pantry, St. George

Entrada Adult High School Pantry, Sandy

Granger High School Pantry, West Valley City

Highland High School Pantry, SLC

Horizonte Instruction & Training Center Pantry, SLC

James E. Moss Elementary School Pantry, SLC

Mana Academy Pantry, West Valley City

Millcreek High School Pantry, St. George

Northwest Middle School Pantry, SLC

Pioneer Elementary School Pantry, SLC

Riley Elementary School Pantry, SLC

Rose Park Elementary School Pantry, SLC

Salt Lake Community College -Bruin Campus Cupboard, SLC

Salt Lake Community College -Bruin Pantry, Taylorsville

Snow Canyon Middle School Pantry, St. George

Southwest Academy Pantry, Cedar City

University of Utah - Feed U Pantry, SLC

Washington County School District, Pantry

West High School Pantry, SLC

West Lake STEM Pantry, West Valley City

Whitehorse High School Pantry, Montezuma Creek

Shelters

Dove Center, St. George

South Valley Sanctuary, West Jordan

Volunteers of America -Youth Resource Center, SLC

Your Community Connection - Family Crisis Center, Ogden

Youth Futures, Ogden

Youth Futures, St. George

Residential & Rehabilitation Facilities

7th Street Treatment Center, SLC

First Step House, SLC

Housing Authority of Salt Lake City - Freedom Landing, SLC

Housing Authority of Salt Lake City -Sunrise Metro Apartments, SLC

Housing Authority of Salt Lake City -Valor House, SLC

John Taylor House, South Salt Lake

Odyssey House of Utah - Adult Residential Facility, SLC

Odyssey House of Utah -Lighthouse, SLC

Odyssey House of Utah - Millcreek, South Salt Lake

One Voice Recovery, SLC

Red Barn Academy, Farmington

Ronald McDonald House, SLC

The Haven, SLC

The Inn Between, SLC

The Other Side Academy, SLC

The Road Home - Palmer Court Pantry, SLC

The Road Home - Wendell Apartments Pantry, SLC

Valley Behavioral Health - EPIC, West Jordan

Volunteers of America - Adult Detoxification Center, SLC

Volunteers of America - Center for Women and Children, Murray

West Jordan Care Center, West Jordan

Soup Kitchens/ Congregate Feeding

Catholic Community Services of Utah - St. Vincent de Paul Dining Hall, SLC

Good Samaritan Program, SLC

Salt Lake City Mission, SLC

Solomon's Porch Soup Kitchen, St. George

Switchpoint Soup Kitchen, St. George

Youth Programs

Boys & Girls Clubs of Greater Salt Lake/Capitol West Club, SLC

Boys & Girls Clubs of Greater Salt Lake/Lied Club, SLC

Boys & Girls Clubs of Greater Salt Lake/Sugarhouse Club, SLC

Holy Cross Ministries, SLC

Kids World, Taylorsville

Neighborhood House, SLC

Promise South Salt Lake - Central Park Community Center - PAL Boxing Center, South Salt Lake

Promise South Salt Lake -Commonwealth Performing Arts & Teen Entreprenurial Center, South Salt Lake

Promise South Salt Lake - Historic Scott School Arts & Community Center, South Salt Lake

Rise, Inc., West Jordan

Utah Pride Center, SLC

Youth Impact, Ogden

Rivers Bend Senior Center, SLC

Sunday Anderson Senior Center, SLC

Tan's Treats, Inc., St. George

PROGRAMS

Mobile Pantries

Aneth Chapter House, Aneth Bud Bailey Apartments, Millcreek Cedar City Library, Cedar City Central Community Park, South Salt

Copperview Recreation Center, Midvale

Deseret Peak Complex, Grantsville FourPoints Health Center, Cedar City FourPoints Health Center, Ivins Goshen Senior Center, Goshen La Sal Recreation Community Center, La Sal

Layton Hills Baptist Church, Layton Magna Senior Center, Magna Monticello City Hall, Monticello

Monument Valley Visitor Center, Monument Valley

Mountain View Health Center, SLC

Mt. Calvary Family Worship Center, West Valley City Navajo Mountain Senior Center, Navajo Mountain

Red Mesa Senior Center, Montezuma Creek

Salt Lake City International Airport, SLC

Sorenson Unity Center, SLC

Sunnyvale Neighborhood Center, SLC

The Church of Jesus Christ of Latter-day Saints, Eureka

The Church of Jesus Christ of Latter-day Saints, SLC (3 sites)

The Church of Jesus Christ of Latter-day Saints, Washington City

The Church of Jesus Christ of Latter-day Saints, West Jordan

The Church of Jesus Christ of Latter-day Saints, West Valley City (2 sites)

Transitions Inc., Blanding
Transitions Inc., Montezuma Creek
Village North Apartments, SLC

Mobile School Pantries

Academy Park Elementary School, West Valley City

Amelia Earhart Elementary School, Provo

Arcadia Elementary School, Taylorsville

Backman Elementary School, SLC Beehive Elementary School, Kearns

Bonneville Elementary School, Orem Cherry Hill Elementary School, Orem

Columbia Elementary School, West Jordan

Copper Hills Elementary School, Magna

Copperview Elementary School, Midvale

Coral Canyon Elementary School, Washington

Coral Cliff Elementary School, St. George

Diamond Valley Elementary School, St. George

Dixon Middle School, Provo

Douglas T Orchard Elementary School, West Valley City

East Elementary School, Cedar City

East Midvale Elementary School, Midvale

Edison Elementary School, SLC Elk Run Elementary School, Magna

Enterprise Elementary School, Enterprise

Franklin Elementary School (Provo District), Provo

Franklin Elementary School, SLC

Harry S. Truman Elementary School, West Valley City

Heartland Elementary School, West Jordan

Heritage Elementary School, St. George

Hillside Elementary School, West Valley City

Horizon Elementary School, Murray

Hunter Elementary School, West Valley City

Hurricane Elementary School, Hurricane

Jackling Elementary School, West Valley City

Jackson Elementary School, SLC

John C. Fremont Elementary School, Taylorsville

John F Kennedy Junior High School, SLC

La Verkin Elementary School, La Verkin

Lake Ridge Elementary School, Magna

Legacy Elementary School, St. George

Liberty Elementary School, SLC

Magna Elementary School, Magna

Majestic Elementary School, West Jordan

Midvale Elementary School, Midvale

Monroe Elementary School, West Valley City

Newman Elementary School, SLC Nibley Park Elementary School,

North Elementary School, Cedar City

North Star Elementary School, SLC

Oquirrh Elementary School, West Jordan

Paradise Canyon Elementary School (Dixie Sun District), St. George

Park Elementary School, Spanish Fork

Parkside Elementary School, Murray

Parkview Elementary School, SLC Philo T. Farnsworth Elementary School, West Valley City

Pleasant Green Elementary School, Magna

Provost Elementary School, Provo Red Mountain Elementary School, Ivins

Redwood Elementary School, West Valley City Robert Frost Elementary School, West Valley City

Rolling Meadows Elementary School, West Valley City

Roosevelt Elementary School, SLC

Sandy Elementary School, Sandy Sharon Elementary School, Orem

Silver Hills Elementary School, SLC

Spring Creek Elementary School, Provo

Springdale Elementary School, Springdale

Stansbury Elementary School, West Valley City

Suncrest Elementary School, Orem

Sunset Elementary School, Sunset

Taylorsville Elementary School, Taylorsville

Three Peaks Elementary School, Cedar City

Timpanogos Elementary School, Provo

Vae View Elementary School, Layton

Valley Crest Elementary School, West Valley City

Valley Junior High School, West Valley City

Vista Elementary School, Taylorsville Washington Elementary School (Washington County District), Washington

Washington Elementary School, SLC

West Kearns Elementary School,

West Valley Elementary School, West Valley City

Western Hills Elementary School,

Westmore Elementary School, Orem

Whittier Elementary School, SLC

Windsor Elementary School, Orem Windsor Elementary School, Orem Woodrow Wilson Elementary School, South SLC

Kids Cafe

21st Century Community Learning Center at Kearns Junior High School, Kearns

21st Century Community Learning Center at Kennedy Junior High School, SLC

American Fork Library, American Fork

American Preparatory Academy, West Valley City

Backman Elementary School, SLC

Bandwagon Park, Lehi

Bountiful City Park, Bountiful

Boys & Girls Clubs of Greater Salt Lake - Price Club, SLC

Boys & Girls Clubs of Greater Salt Lake/Capitol West Club, SLC

Boys & Girls Clubs of Greater Salt Lake/Lied Club, SLC

Boys & Girls Clubs of Greater Salt Lake/Midvale Club, Midvale

Bryant Middle School, SLC

Bud Bailey Apartments, SLC

Commonwealth Performing Arts and Youth Entrepreneurial Center, SLC

Community Family Center at Lincoln Elementary School, Ogden

Constitution Park, Payson

Copperview Elementary School, Midvale

David Gourley Elementary School,

Distance Elementary Program at DaVinci Academy, Ogden

East Midvale Elementary School, Midvale

Edison Elementary School, SLC

Eisenhower Junior High School, Taylorsville

Elk Run Elementary School, Magna Escalante Elementary School, SLC

Fox Hills Elementary School, Taylorsville

Franklin Elementary School, SLC

Gateway Preparatory Academy, Enoch

Give Me a Chance, Ogden

Glendale Middle School, SLC

Good Samaritan Foundation - Rose Park Neighborhood Center, SLC

Grand County Public Library, Moab Granite Park Junior High School,

South Salt Lake

Hatch Park, North Salt Lake

Highland Junior High School, Ogden

Horizonte Instruction and Training Center, SLC

Jackson Elementary School, SLC

Kane County Care & Share, Kanab Kearns-Saint Ann Catholic School,

Lake Ridge Elementary School, Magna

Landmark High School, Spanish Fork

SIC

Leadership Learning Academy Layton Campus, Layton

Leadership Learning Academy Ogden Campus, Ogden

Liberty Elementary School, SLC

M. Lynn Bennion Elementary School, SLC

Magna Elementary School, Magna

Mana Academy Charter School -First Campus, SLC

Mana Academy Charter School -Secondary Campus, West Valley City

Margaret Wines Park, Lehi

Meadowbrook STEM Center, SLC Meadowlark Elementary School, SLC

Midvale Elementary School, Midvale Magna Library, Magna

Mill Creek Elementary School, SLC

Mount Ogden Junior High School, Ogden

Mountain View Elementary School,

Newman Elementary School, SLC North Star Elementary School, SLC Northwest Middle School, SLC Ogden Preparatory Academy, Ogden

Orem Junior High School, Orem

Pacific Heritage Academy, SLC Paiute Indian Tribe of Utah -Shivwits Community Center, Ivins

Parkview Elementary School, SLC

Pilgrims Landing Park, Lehi

Pleasant Green Elementary School, Magna

Price City Library, Price

Project Access, Inc. - Monaco Apartments, SLC

Promise South Salt Lake - Central Community Park, South Salt Lake

Promise South Salt Lake - Historic Scott School Neighborhood Center, SLC

Promise South Salt Lake - Hser Ner Moo Community Center, South Salt Lake

Riley Elementary School, SLC

Rose Park Elementary School, SLC

Salt Lake City Public Library System -Glendale Library, SLC

Salt Lake City Public Library System -Main Branch, SLC

Salt Lake City Public Library System -Marmalade Branch, SLC

Salt Lake County - Redwood Recreational Center, West Valley

Salt Lake County Library Services -Columbus Library, SLC

Salt Lake County Library Services -Hunter Library, West Valley City

Salt Lake County Library Services -

Salt Lake County Library Services -Ruth Vine Tyler Library, Midvale

Salt Lake County Library Services - West Valley Library, West Valley City

San Juan County Public Library -Blanding Branch, Blanding

San Juan County Public Library -La Sal Branch, La Sal

San Juan County Public Library -Monticello Branch, Monticello

Sandtown Park, St George

Sandy Elementary School, Sandy

Santaquin City Centennial Park, Santaquin

Scott M. Matheson Junior High School, Magna

Sorenson Unity Center, SLC

Spanish Fork City Park, Spanish

Springville City Splash Pad, Springville

Sunnyvale Neighborhood Center, SLC

Taylor Elementary School, Payson The Salvation Army Salt Lake City

The University Neighborhood Partners Hartland Partnership Center, SLC

Corps, SLC

U.S. Dream Academy at Endeavor Hall Charter School, SLC

Uintah County Library - Central, Vernal

Utah International Charter School, SLC

Villas at Vine Apartments, Murray Washington Elementary School,

Water Canyon Elementary School, Hildale

West High School, SLC

West Jordan Middle School, West Jordan

Whittier Elementary School, SLC

YMCA Community Family Center -Taylorsville, Taylorsville

Youth City Central City Recreation Center, SLC

Food Box

Bristol Village Apartments, Taylorsville

Capitol Villa, SLC

City Plaza, SLC

Compass Villa, West Valley City

County High Rise, SLC

Dominguez Park Senior Housing, Taylorsville

Escalante Park Apartments, SLC

Friendship Manor, SLC

Gearld L. Wright Villa Senior Apartments, West Valley City

Grace Mary Manor, SLC

Hamilton Place, SLC

Harmony Gardens, West Valley

Hurricane Apartments, Hurricane

IOOF Tower, SLC

Jackson Apartments, SLC

Jerald H. Merrill Senior Housing,

Magna

Kelly Benson Apartments, West Valley City

Liberty Wells Apartments, SLC

Lincoln Tower Apartments, SLC

Lowell Apartments, SLC

Martha's Terrace Senior Housing, Magna

Multi-Ethnic Senior Housing, SLC

New Grand Hotel Apartments, SLC

Northwest Charities Housing,

Draper

Oquirrh Ridge West, Kearns

Phillips Plaza, SLC

Plymouth View Senior Housing,

Taylorsville

Preston Place Senior Housing, SLC

Romney Plaza, SLC

Safe Haven, SLC

South Jordan Senior Housing,

South Jordan

South Lake Villa, SLC

St. Mark's Millcreek, SLC

St. Mark's Tower, SLC

Taylor Gardens, SLC Taylor Springs, SLC

Tuscany Villas, Midvale

Valley Crossroads, Kearns

Valley Fair Village, West Valley City

Valley Horizons, West Valley City

Valley Woods, West Valley City

Victoria Woods, Sandy

Victoria Woods, West Valley City

Wasatch Manor, SLC

West Jordan Senior Housing,

West Jordan

Willowood Apartments, Sandy

Commodity Supplemental Food Program (CSFP)

Agape Community Center, Payson

Ashley Valley Food Pantry, Vernal

Beaver Care & Share, Beaver

Beaver Care & Share, Milford

Bountiful Community Food Pantry,

Bountiful (1 site)

Brigham City Senior Center,

Brigham City

Bristol Village Apartments,

Taylorsville

Cache Community Food Pantry,

Logan (3 sites)

Cache County Senior Center,

Logan

Calvary Tower, SLC

Canyon View Apartments, Provo

Capitol Villa, SLC

Carbon County Food Bank, Price

Catholic Community Services of Northern Utah - Joyce Hansen Hall

Food Bank, Ogden (8 sites)

Central Utah Food Sharing Juab, Nephi

Central Utah Food Sharing -

Piute, Junction

Central Utah Food Sharing -Sevier, Richfield

Central Utah Food Sharing -Wayne, Bicknell

Central Utah Food Sharing -Wayne, Hanksville

City Plaza, SLC

Compass Villa, West Valley City

Compassionate Sheep Charity Center, Orem

County High Rise, SLC

Dominguez Park Senior Housing, Taylorsville

Duchesne County Food Pantry, Roosevelt

Emery County Food Bank, Castle Dale

Escalante Park Apartments, SLC

Flaming Gorge Food Pantry, Manila

Freedom Landing, SLC

Friendship Manor, SLC

Garfield County Care & Share,

Escalante

Gearld L. Wright Villa Senior Apartments, West Valley City

Glendale Senior Housing, SLC

Golden Age Center, Vernal

Grace Mary Manor, SLC

Grand County Food Bank, Moab

Green River Community Center Food Pantry, Green River

Hamilton Place, SLC

Harmony Gardens, West Valley

Hurricane Apartments, Hurricane

Hurricane Community Center, Hurricane

IOOF Tower, SLC

Iron County Care & Share Food Bank, Cedar City

Jackson Apartments, SLC

Jerald H. Merrill Senior Housing, Magna Kelly Benson Apartments, West Valley City

Layton Hills Baptist Church, Layton

Liberty Wells Apartments, SLC

Lincoln Tower Apartments, SLC

Lowell Apartments, SLC

Maeser School Apartments, Provo

Martha's Terrace Senior Housing,

Magna

Mountain View Apartments, Provo

Multi-Ethnic Senior Housing, SLC

New Grand Hotel Apartments, SLC Northwest Charities Housing,

Draper

Phillips Plaza, SLC

Plymouth View Senior Housing, Taylorsville

Preston Place Senior Housing, SLC

Rendon Terrace, SLC

Romney Plaza, SLC

Safe Haven, SLC

Sanpete Pantry, Mt. Pleasant

South Jordan Senior Housing,

South Jordan
South Lake Villa, SLC

St. Mark's Millcreek, SLC

St. Mark's Tower, SLC

Stone Ridge Townhomes, Hurricane

Sunrise Metro Apartments, SLC

Switchpoint Community Resource Center Pantry, St. George

Tabitha's Way Local Food Pantry, North County, American Fork Tabitha's Way Local Food Pantry, South County, Spanish Fork (1 site)

Taylor Gardens, SLC

Taylor Springs, SLC

The Adventure Church - Jesus Feeds, Draper

The Church of Jesus Christ of Latter-day Saints, Eureka

Tremonton Community Food Pantry, Tremonton

Tuscany Villas, Midvale

Utah Food Bank Mobile Pantry -Goshen Senior Center, Goshen

Utah Food Bank Mobile Pantry -

La Sal Senior Center, La Sal Utah Food Bank Mobile Pantry,

Valley Crossroads, Kearns

Valley Fair Village, West Valley City

Valley Food Bank, Tooele

Valley Horizons, West Valley City

Valley Villa, Provo

Blanding

Valley Woods, West Valley City

Victoria Woods, Draper

Victoria Woods, Sandy

Victoria Woods, West Valley City

Wasatch Manor, SLC

Weber-Morgan Area Agency on

Aging, Ogden

West Jordan Senior Housing, West Jordan

Westside Food Pantry, Duchesne

Willowood Apartments, Sandy

LEADERSHIP

Executive Team

Ginette Bott Kent Liston Scott Woodhead

President & CEO Chief Financial Officer Chief Operations Officer

Board of Directors

Ryan Dent - Chair Matt Bloye Eric Hales Genevieve Spackman

Ron Jorgensen – Vice Chair Shaysee Dennis Don Ipson Howard Stoker

David Allred Jill Duke Kris Mecham Katelyn Thompson

Michael Anglin Jeff England Don Schulthies
Linda Ashton David Grauer Steve Sorensen

Finance Committee

Howard Stoker - Chair Greg Henderson Art Smith
Shaysee Dennis Mark Ludwig Steve Wilson

Governance Committee

Ryan Dent - Chair David Allred Howard Stoker

Ron Jorgensen – Vice Chair Jeff England Jill Duke

Operations Committee

Jeff England - ChairRuss PaskinsDon SchulthiesMichael AnglinJay PeppingerSteve Sorensen

Zach England

Thank you for your support!

Utah Food Bank provides equal employment opportunities to all employees and applicants for employment and prohibits discrimination and harassment of any type without regard to race, color, religion, age, sex, national origin, disability status, genetics, protected veteran status, sexual orientation, gender identity or expression, or any other characteristic protected by federal, state or local laws.

Food Bank Facts

Servings Per Year: 38 million meals Servings Weight: 45.7 million pounds

Avg. Cost Per Meal in Utah	\$2.81
	% of Total
Food Collection Sources	
Grocery Rescue	39%
National Commercial Donations	23%
Government Commodities	22%
Local Commercial Donations	9%
Food Drives	4%
Purchased	3%
Funding Sources	
Community	41%
Government Contracts	23%
Corporate/Sponsorships	21%
Grants/Foundations	15%
General Information	
Counties Served	29
Partner Agencies	182
Volunteer Hours Served	107,297
Miles Traveled	525,504

UFB Values: Dignity, Hope, Community, Compassion, Integrity, Transparency, Respect, Vision, Stewardship, Partnership, Open Communication, Teamwork, Creativity



UTAH FOOD BANK

3150 S. 900 W. Salt Lake City, UT 84119 801-978-2452

INGREDIENTS:

- Scouting For Food
- Night at the Warehouse Gala
- Stamp Out Hunger
- Summer Business Food & Fund Drive
- Driving Out Hunger
- H.A.M. It Up Against Hunger Race
- Hunger Action Month
- Utah Human Race
- Holiday Food & Fund Drive





UtahFoodBank.org · Facebook.com/UtahFoodBank @UtahFoodBank · 2019